## **Palerang Financial Services Limited**



**Projects Funded** 

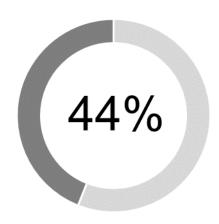


Community **Project** Investment

\$365,524.63

## **Biggest Impact Area**

Community Facilities & Infrastructure



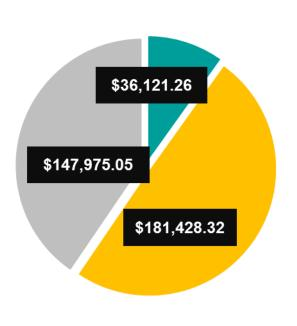
This chart (above) demonstrates the highest percentage of funds distributed across the three themes, (Donations, Grants and Sponsorships), into a particular sector; the sector with the largest portion of contributions.

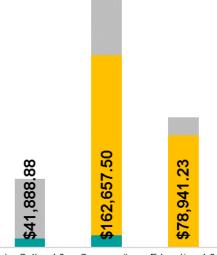
- Donations
- Grants
- Sponsorships

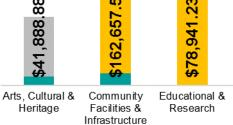
This graph (right) showcases the total contributions by theme (Donations, Grants and Sponsorships), broken down by sector (Health & Wellbeing, Sport & Recreation etc.), to highlight overall investment.

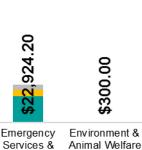
## Total Investment by Theme

- Donations
- Grants
- Sponsorships









Support





Sport & Recreation